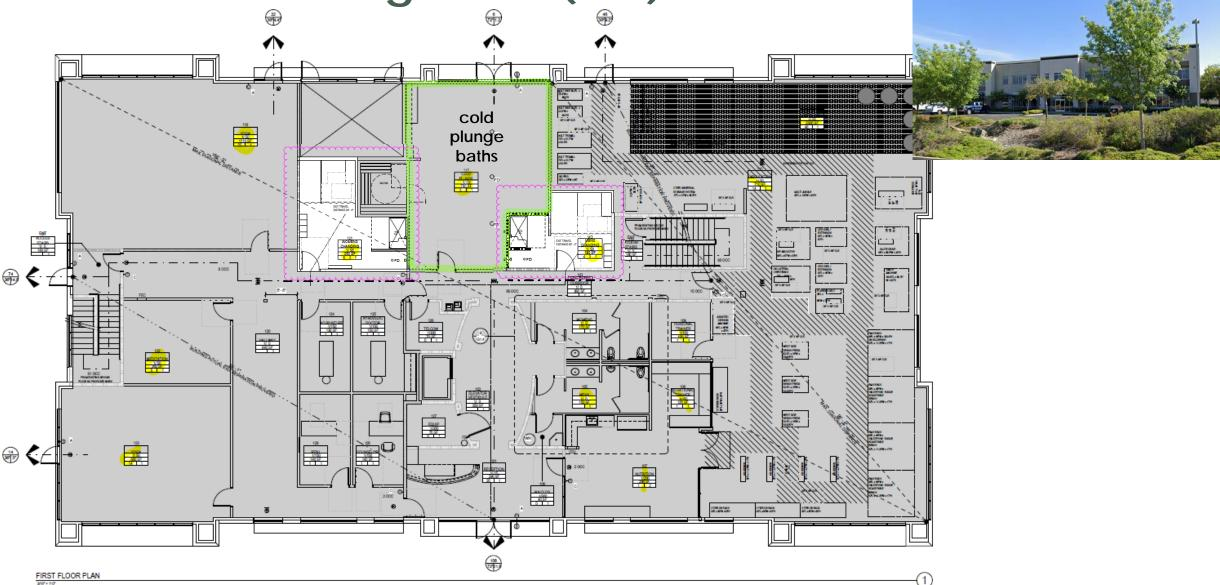
# The Rising Zone Appeal of Participation Charges


South Placer Municipal Utility District











# Sewer Code, Chapter

3.	Medium Density User	$\frac{1}{3}$ EDU per 1,000 sq. ft.	
	a) Church (w/ Kitchen and Meeting Hall)	/3	
	b) School (w/o Cafeterias and w/o Gymnasiums		
	w/ Showers)		
	c) Bowling/Entertainment Center (w/o Showers)		
	d) Day Care Center (w/o Kitchen)		
	e) Sports/Fitness Center (w/o Showers)		
<b>'</b>	f) Retail Store		
	g) Bank/Offices (Other than Medical/Dental)		
	h) Chiropractor's Office		
	i) Theatres (Theaters that provide dining		
	services shall be considered a FOG		
	producing FSE)		
	j) Auditorium/Halls/Lodges		
4.	High Density User.	$^{2}/_{3}$ EDU per 1,000 sq. ft	
	a) Barber/Beauty Shop/Nail Salon	/3	
	b) School (w/ Cafeterias or Gymnasiums w/		
	Showers)		
	c) Bowling/Entertainment Center (w/ Kitchen)		
	d) Day Care Center (w/ Kitchen)		
	e) Sports/Fitness Center (w/ Showers) f) Medical/Dental Facility		
	g) Service Station / Mechanic Shop		
	h) Pet Grooming Center		
	i) Veterinary Clinic		
	j) Bars		
	k) Coffee Shops/Kiosks(w/ limited food		
	preparation)		
	lce Cream / Frozen Yogurt / Shaved Ice		



First Floor 11,164 square feet

Room Number	Room Name	Area (SF)	Occupancy Type	Sewer Code Use Designation	EDU			
104	WOMENS	173.14	ANCILLARY	2/3	0.12			
105	MENS	145.29	ANCILLARY	2/3	0.10			
107	NUTRITION	290.44	KITCHENS (COMMERCIAL)	2/3	0.19			
110	STRENGTH	2304.06	EXERCISE ROOMS	2/3	1.54			
111	CIRCULATION	713.3	EXERCISE ROOMS	2/3	0.48			
113	MENS CHANGING	188.35	LOCKER ROOMS	2/3	0.13			
117	COLD PLUNGE	789.84	BUSINESS AREAS	2/3	0.53			
119	YOGA	1109.34	EXERCISE ROOMS	2/3	0.74			
122	MEDITATION	261.07	EXERCISE ROOMS	2/3	0.17			
123	YOGA	679.34	EXERCISE ROOMS	2/3	0.45			
131	WOMENS CHANGING	247.49	LOCKER ROOMS	2/3	0.16			

Subtotal 6,902 SF 4.60 EDU




```
First floor (11,164 sq. ft):
              Sports/Fitness Center (w/ Showers) (6,902 sq. ft)
              High Density User - Sports/Fitness Center (w/ Showers)
              (2/3 EDU per 1,000 sq. ft. per the District's Sewer Code)
                      6,902 sq. ft. @ 2/3 EDU / 1,000 sq. ft. = 4.60 EDU
              Office/Chiropractic Office (4,262 sq. ft)
              Medium Density User – Chiropractic Office and Office other than Medical/Dental
              (1/3 EDU per 1,000 sq. ft. per the District's Sewer Code)
                      4,262 sq. ft. @ 1/3 EDU / 1,000 sq. ft. = 1.42 EDU
       Second floor (11,164 sq. ft):
              Office (11,164 sq. ft)
              Medium Density User – Office other than Medical/Dental
              (1/3 EDU per 1,000 sq. ft. per the District's Sewer Code)
                      11,164 sq. ft. @ 1/3 EDU / 1,000 sq. ft. = 3.72 EDU
Total EDU Assessment
                                                                                         9.74 EDU
(Less credits, previously paid
                                                                                         7.44 EDU)
```

Total =  $2.30 \text{ EDU} \times \$14,767^* = \$33,964.10$ 

Total Due = \$33,964.10

\*(rate currently in effect)

Balance = 2.30 EDU





### Recommendation

- 1. Find that the calculation of the composite charges for TRZ are correct per the District's Sewer Code;
- 2. Deny the appeal; and
- 3. Require payment of total participation charges due in the amount of \$33,964.10.

### **Questions?**